




Funded by the European Union

Survey conducted amongst 1000 people above age 65 on their conditions during the Coronavirus pandemic

SURVEY RESULTS





• Name of the survey:

Learning about conditions of people during Coronavirus pandemic

• Survey dates:

January 05 – 26, 2021

• Number of respondents: 1000 people above age 65

• Survey method:

Face-to-face survey



- Number of respondents addressed 1056
- Number of those who refused to take part 51
- Total number of participants 1005



Division of respondents by stations:

Survey station name	Number of respondents
Baku city	405
Kurdemir city	100
Xirdapay village	50
Atakishili village	50
Guba city	100
Nugedi village	50
Gachresh village	50
Lenkeran city	100
Sutemurdov village	50
Zovle village	50
TOTAL:	1 005 4



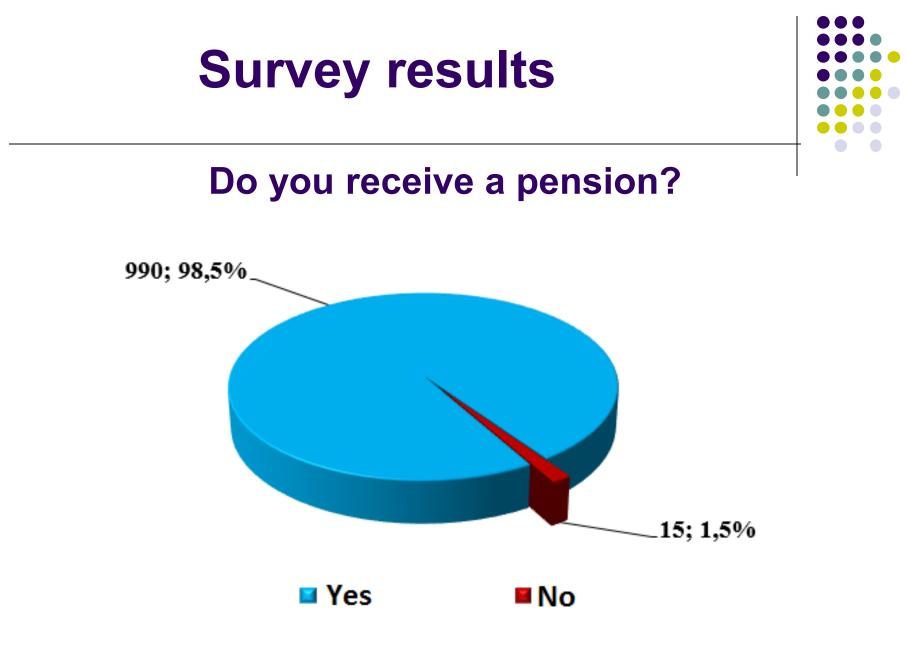
Working with the survey team

- Choosing the survey team
- Training the survey team
- Conducting test surveys
- Requirements for the survey team (experience, smartphone)



Survey conduction software

- SurveyMonkey program
- SPSS program





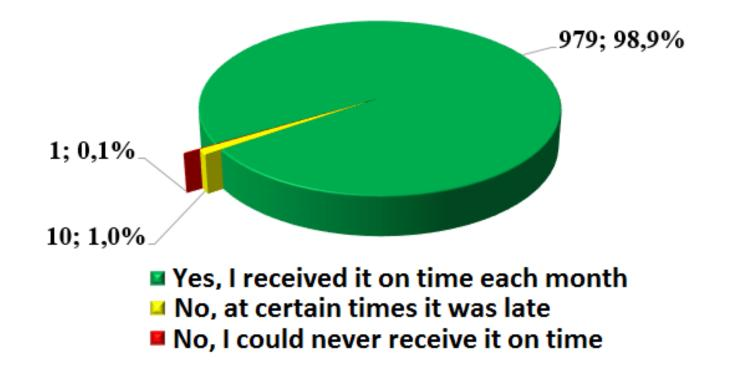
Did you receive your pension timely each month during the Coronavirus pandemic?



No, I never receive it on time

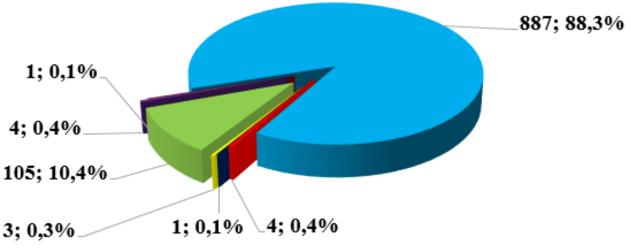


Did you receive your pension timely each month before the Coronavirus pandemic?





What kind of other source of income did you have before the Coronavirus pandemic?

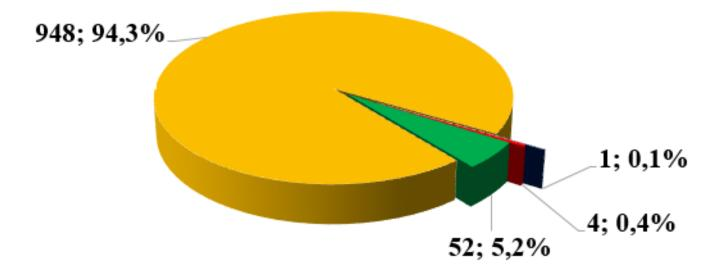


- Works for a state agency
- Is and individual entrepreneur
- Is under patronage
- Had no other source of income

- Works for a private company
- Owns an agriculture
- Support or allowance from state

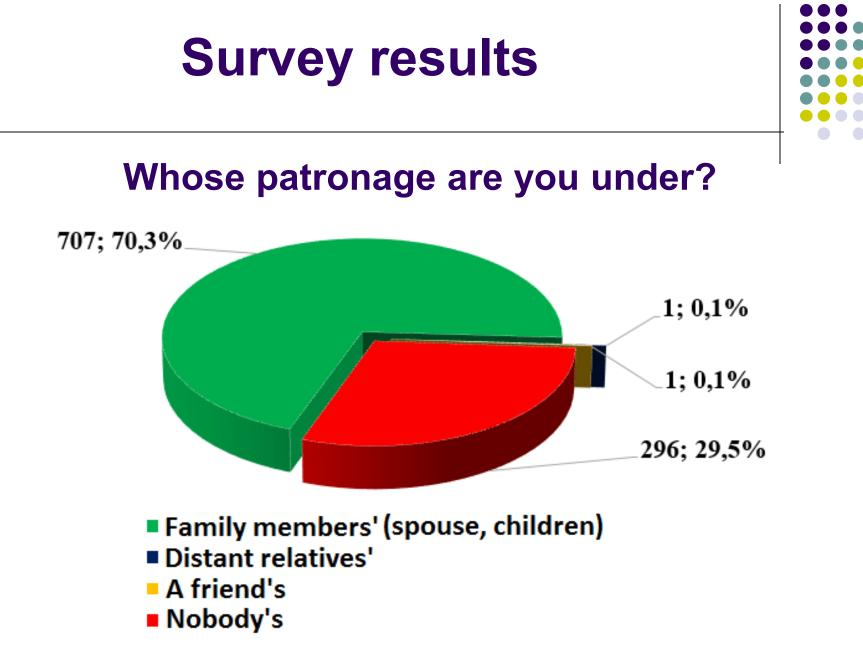


Which source of income did you lose (partly or completely) during the Coronavirus pandemic?



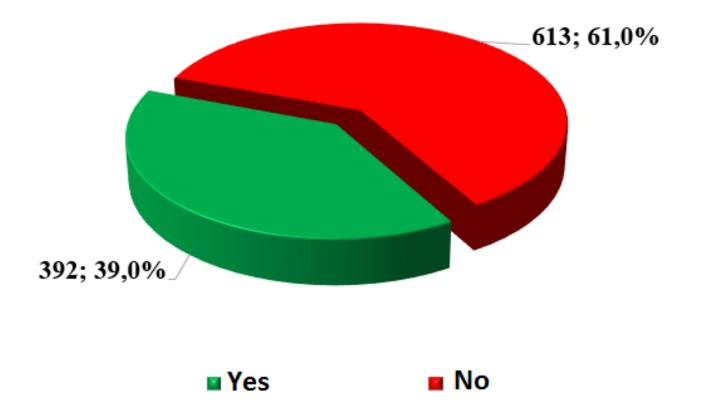
- Job in a private company
- Self-owned agriculture

Entrepreneurship activity
None





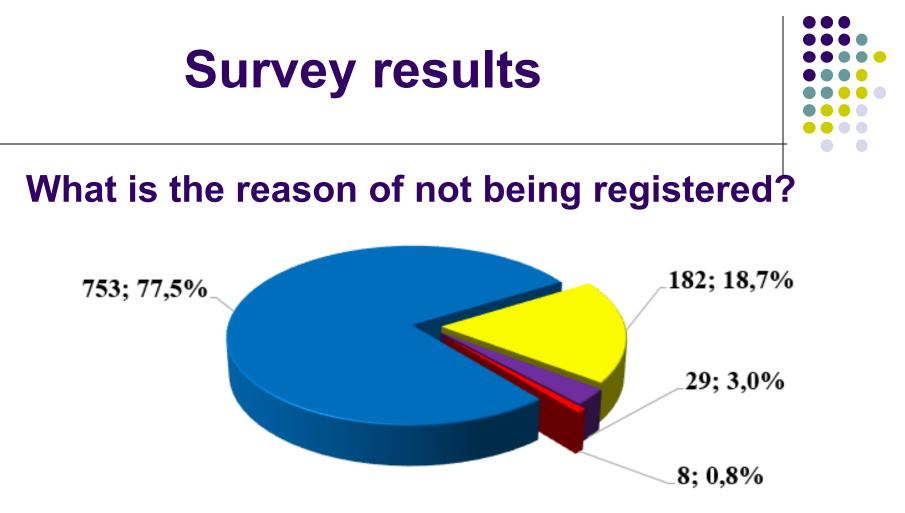
Is there anybody under your patronage?





Did you register by calling – 142 (Call Center) during the pandemic?





- I didn't call because I didn't have information about it
- 🖬 l am not alone
- I knew about it, but I was not in need of social services
- I knew about it, but my calls didn't have a result



Which social services did you receive by the government during the pandemic and how do you rate them?

	Bad	Satisfying	Average	Good	Excellent	Total
Home related issues	3.33% 1	40.00% 12	36.67% 11	10.00% 3	10.00% 3	30
Purchase of first need products	0.00%	25.93% 7	37.04% 10	25.93% 7	11.11% 3	27
Purchase of medicine	4.55% 1	18.18% 4	27.27% 6	31.82% 7	18.18% 4	22
Utilities' payments	4.76% 1	28.57% 6	9.52% 2	28.57% 6	28.57% 6	21



Did you get any support from your children or relatives?





Is this support moral, physical or financial?

		Quantity	Percentage
1	Financial	652	87,4
2	Moral	490	65,7
3	Physical	253	33,9
	Total number of respondents	746	
	Total number of answers	1395	

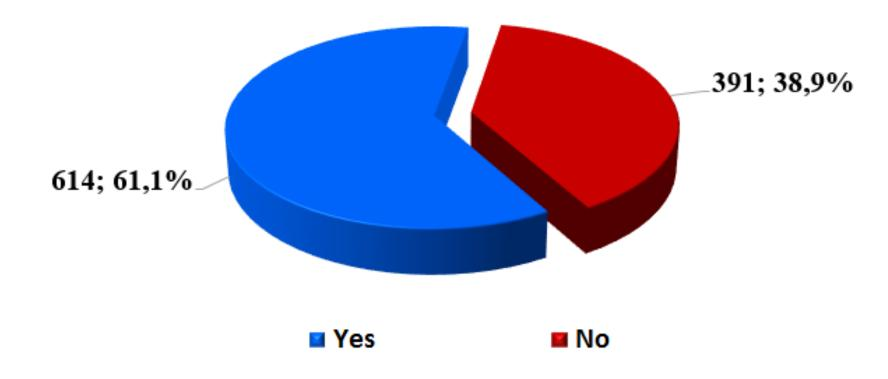


Are you registered at any state medical institution?



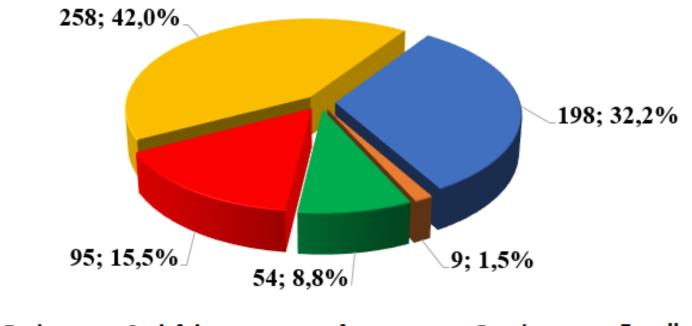


Were you provided with medical services on time during the pandemic?





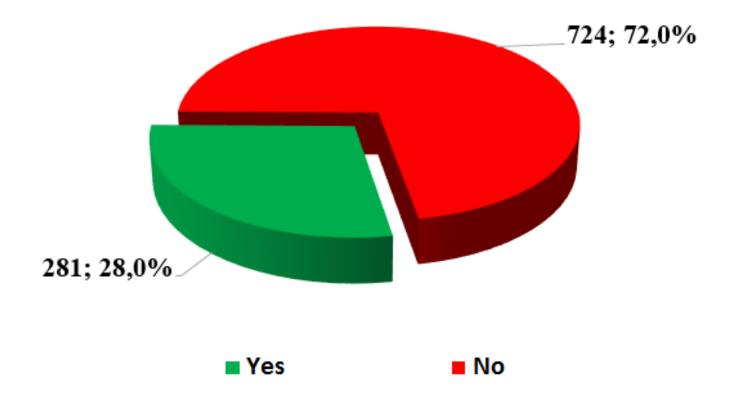
Please rate the quality of medical services provided to you



Bad Satisfying
Average Good Excellent

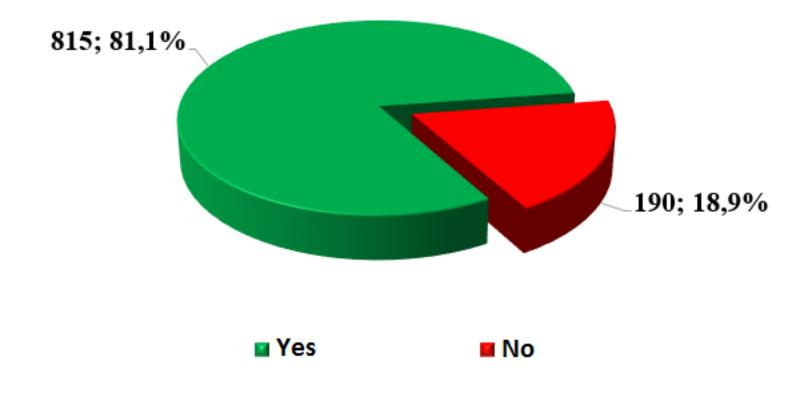


Do you make any payments for the medical services you are provided with?



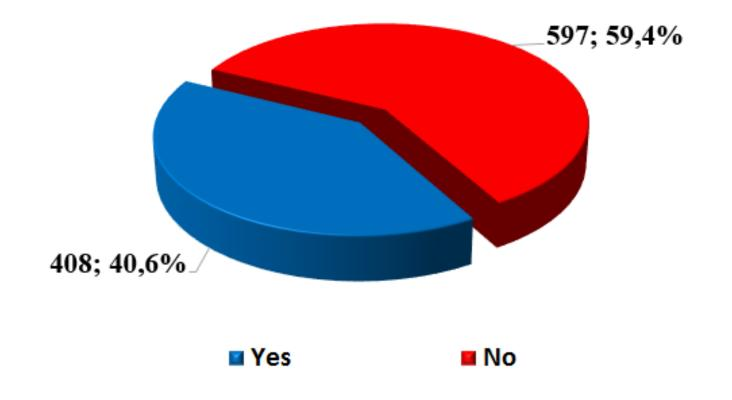


Was the amount of goods you were provided with during the pandemic enough for you?



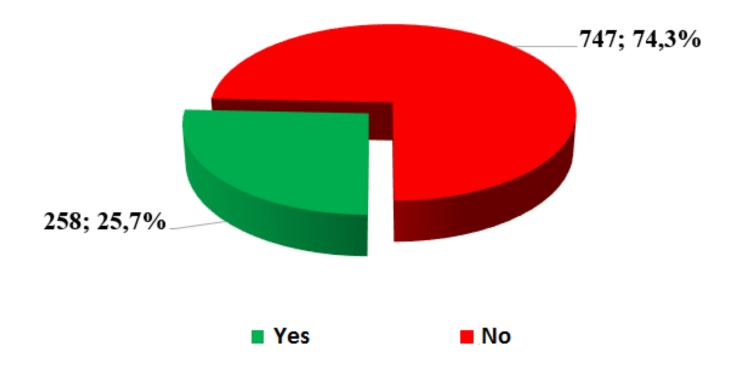


Did you buy goods from stores during the pandemic yourself and do you still buy them yourself?



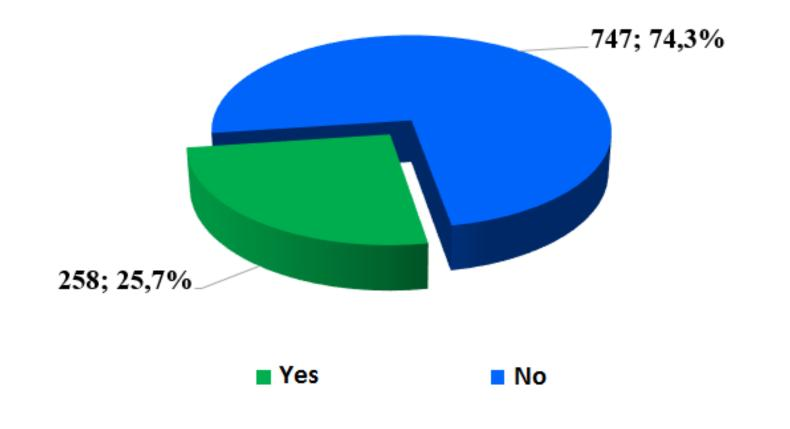


Did you prepare meals yourself during the pandemic?



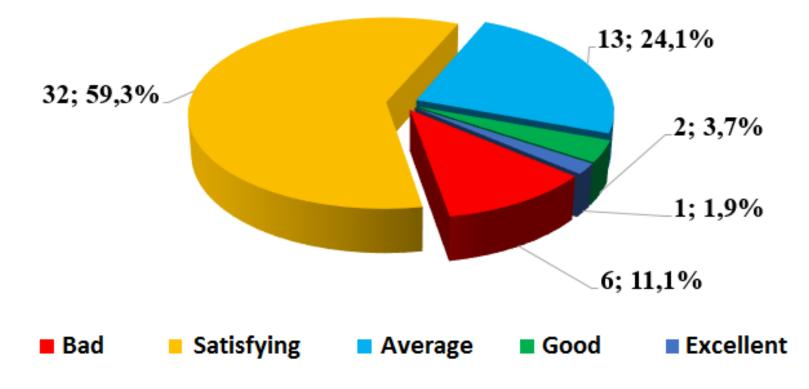


Did you apply to any government institutions with personal problems during the pandemic?





Rate your relations with government institutions during the pandemic





Did you get any assistance by volunteers during the pandemic?



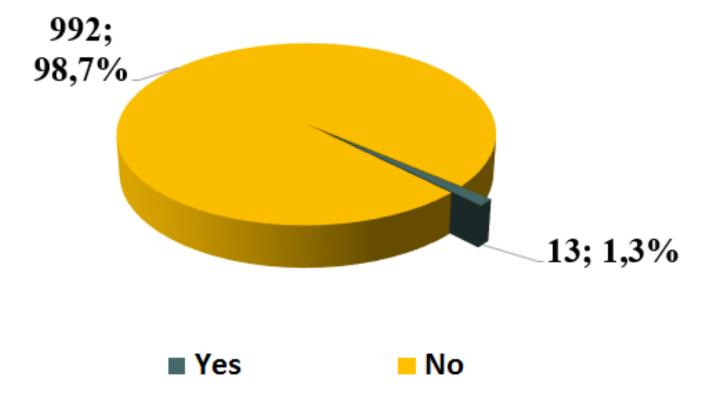


Was this assistance moral, physical or financial?

		Quantity	Percentage
1	Moral	10	35.7
2	Physical	4	14.3
3	Financial	22	78.6
	Total number of respondents	28	
	Total number of answers	36	



Did you get support by any business institutions during the pandemic?



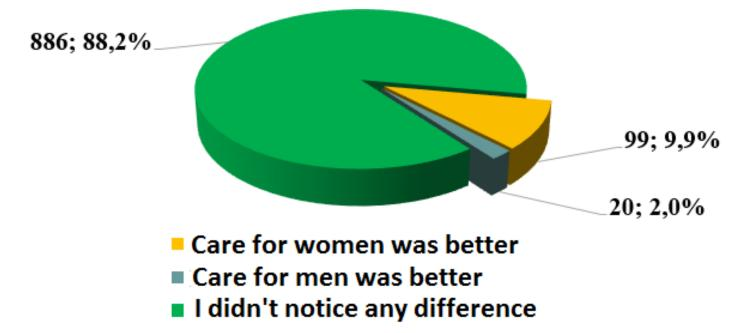


Was this support moral, physical or financial?

		Quantity	Percentage
1	Moral	9	69.2
2	Physical	1	7.7
3	Financial	4	30.8
	Total number of respondents	13	
	Total number of answers	14	

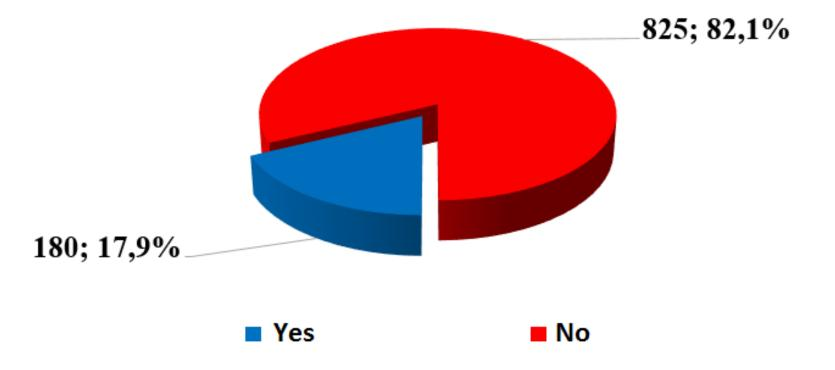


Did you notice any difference between support provided to older men and women during the pandemic?





Are you aware of the "Law on Social Services" adopted on December 30, 2011?





Have you reached the age of 70 already?

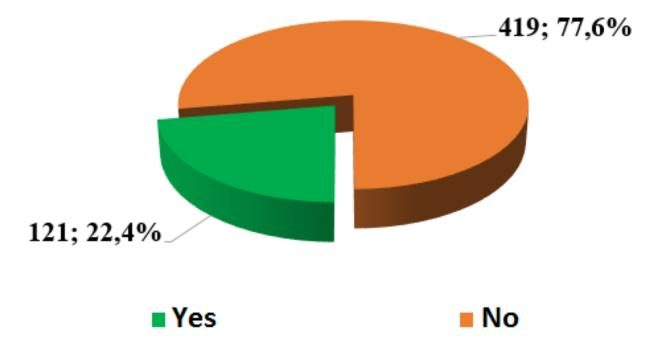








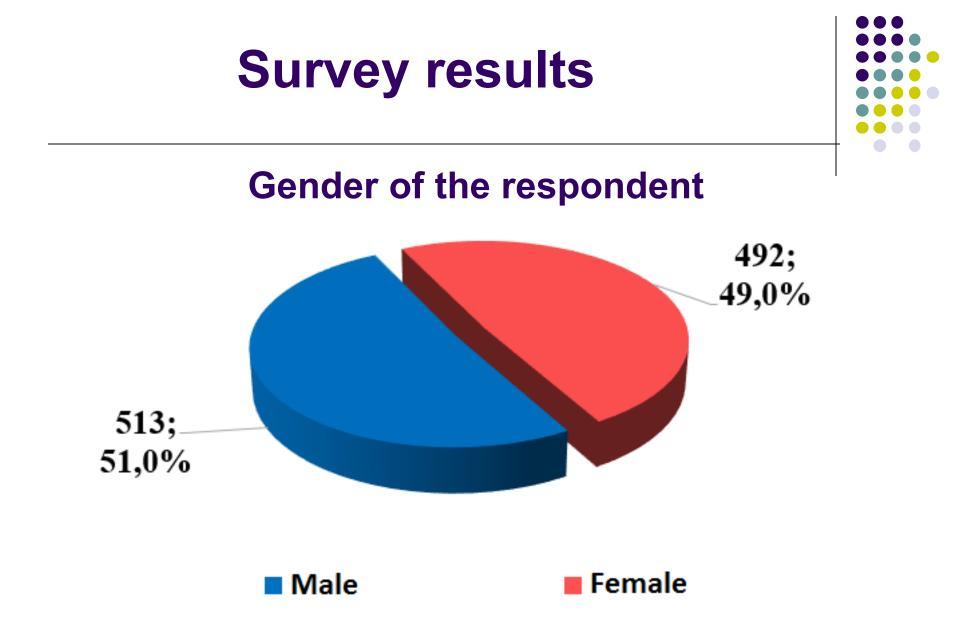
Are you aware of the "State Program of strengthening social protection of citizens above 70" adopted on April 17, 2006?





Which difficulties in general did you have during the Coronavirus pandemic?

		Quantity	Percentage
1	I went through stress / anxiety / fear;	520	51.7
2	None of these;	425	42.3
3	Government care weakened;	118	11.7
4	My nutrition got worse;	97	9.7
5	Medical services got worse;	76	7.6
6	My close relative's / friend's patronage towards me got weaker;	24	2.4
7	Limitations;	1	0.1
8	It could be better if government raised the pension;	1	0.1
9	Government care weakened a lot;	1	0.1
	Total number of respondents	1005	
	Total number of answers	1263	





Information on whether the respondent is alone or not

